# American Jewish Liberals

How do they differ and how are they the same as the general "liberal" population?

### Are the more "liberal" Democrats moving away from pro-Israel positions?

NUMBERS, FACTS AND TRENDS	SHAPING YOUR WORLD					ABC	UT   FOLLOW   N	IY ACCOUNT -	DONATE
🎇 Pew Rese	earch Cent	er U.S. Politie	cs & Policy				SEARCH		٩
HOME U.S. POLITICS	MEDIA & NEWS	SOCIAL TRENDS	RELIGION	INTERN	ET & TECH	SCIENCE	HISPANICS	GLOBAL	METHODS
JANUARY 23, 2018				1	m A	- 1	REPORT MAT	ERIALS	
Ropublie	ans and	Democi	-	9			- Com	plete Report Pl	DF

Sympathize with Israel, by part

1978 1988 1998 2008 2018

Grow Even Further Apart in Views of Israel, Palestinians

Netanyahu remains a deeply polarizing figure in the U.S.

Partisan divide in Middle East sympathies now wider

than at any point in the past four decades

2008 2018

Both/Neither responses are volunteered. Don't know re Source: Survey of U.S. adults conducted Jan. 10-15, 2018.

otes: 1978-1990 data from the Chicago Council on Foreign Relations

In the dispute between Israel and the Palestinians, who do you

sympathize with more? (%)

#### Survey Report

The partisan divide in Middle East sympathies, for Israel or the Palestinians, is now wider than at any point since 1978. Currently, 79% of Republicans say they sympathize more with Israel than the Palestinians. compared with just 27% of Democrats.

Since 2001, the share of Republicans sympathizing more with Israel than the Palestinians has increased 29 percentage points, from 50% to 79%. Over the same

period, the share of Democrats saying this has declined 11 points, from 38% to 27%.

PEW RESEARCH CENTER

The latest national survey by Pew Research Center, conducted Jan. 10-15 among 1,503 adults, finds that 42% say Donald Trump is "striking the right balance" in the situation in the Middle East, while 30% say he favors Israel too much (just 3% say Trump sides too . . .



Topline

RELATED

PUBLICATIONS | APR 12, 2017

Public Supports Syria Missile Strikes, but

### JCPA NY Jewish Liberal Focus Groups-July 2018 Summary

N=20; *x* age≈50

- Liberal USA Jews **believed strongly** in the threat of anti-Semitism, terrorism, and Iran.
- They **strongly supported** security for Israel and the notion of Israel as the nation-state for the Jewish people.
- While a wide range of social issues were supported, "anti-Semitism" was the **strongest** social issue of importance, with "defeating terrorism," "eliminating chemical weapons" and the "denuclearization of Iran" rated as the **most important political issues.**
- Political figures considered "liberal" were preferred, but among non-liberal figures, PM Netanyahu enjoyed the highest rating.
- The liberal sample studied was clearly was aware of the violence in the Palestinian movement, **and strongly opposed it**, as they did any violent activity.
- Participants strongly identified with Israel as a place of safety for Jews and as the nation-state of the Jewish people and were very supportive of Israel's security interests.

The study participants rejected characterizations of Israel as "racist" or "apartheid."

# Misperceptions of "liberal Jews"?

Here is an example of what a group of politically conservative "modern Jewish orthodox" participants thought liberal USA Jews would believe.

### Their estimation differs quite a bit from what the liberal group actually answered.

First column is the actual percentage of "liberal" Jews that endorsed the statements below related to what is important in an Israel-Palestinian peace deal. The second column is the percentage of liberals the "conservative" group thought would endorse those statements.

	Liberal	Modern Ortho-C	
Ensures that Israel remains the nation-state of the Jewish people	100	0	
Ensures Israeli security concerns are met	100	38	
Earns majority support from Israelis	80	23	
Ensures total self- determination for Palestinians	50	46	
Ensures Palestinian concerns regarding Israeli occupation are met	45	69	
Earns majority support from Palestinians	40	61	

### liberal judaism 🆈

### AMERICAN L'IBERALS

### Current Study- USA Liberals (General vs.Jewish)

# The questions...

- What are the critical **social challenges** for liberals in general vs. liberal Jews (specifically)?
- Do liberals vs. liberal Jews see a "Corbynization" of the Democrat party?
- How do liberals vs. liberal Jews define their personal ethnic "identity"?
- How important is "particularism" to liberals vs. liberal Jews?
- How do liberals vs. liberal Jews view "hot button" issues re: Israel?
- How do liberals and liberal Jews view Zionism?
- Implications for policy...



# Study design...

#### \*

Because of the difficulty of obtaining a random Jewish "age balance," this was not done. To maintain comparability between the groups, "age balancing" was also not done with the general liberal sample.



Three groups:

General USA liberals Jewish liberals—unaware Jewish liberals-aware

Self-defined "moderately" or "extremely" liberal , Self-defined "Jewish"

No "slightly liberal"

Geographical balance



No Age balance

# Query design...





GENERAL SOCIO-POLITICAL THEMES PRESENTED FIRST QUESTIONS ON ISRAEL/JEWS UNOBSTRUSIVELY MIXED IN

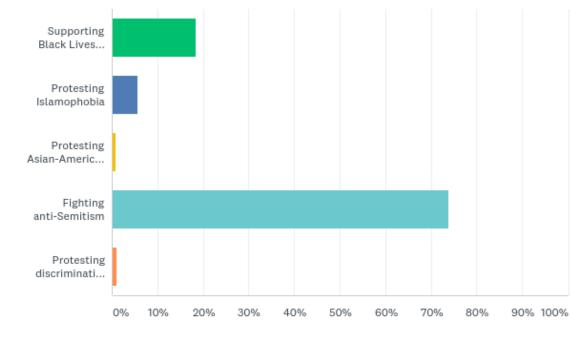




TWO QUESTIONS ON ISRAEL/ZIONISM ONLY <u>AFTER</u> ALL OTHER QUESTIONS RESPONDED TO NO "GOING BACK" TO CHANGE ANSWERS

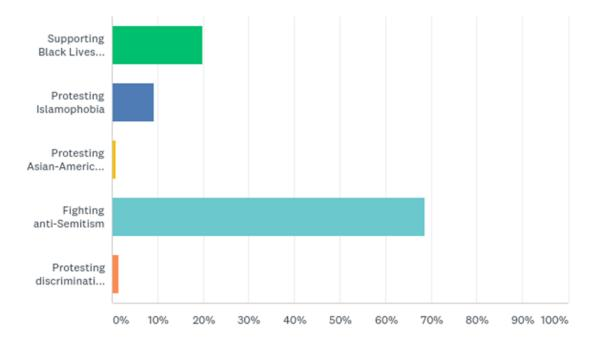
# Q1: Which of the following issues is the MOST IMPORTANT to you, personally?

If there are issues of equal importance, please choose the issue you would choose to engage in first.



Supporting Black Lives.. Protesting Islamophobia Protesting Asian-Americ... Fighting anti-Semitism Protesting discriminati. 30% 40% 70% 80% 90% 100% 0% 20% 50% 60%

#### General liberals



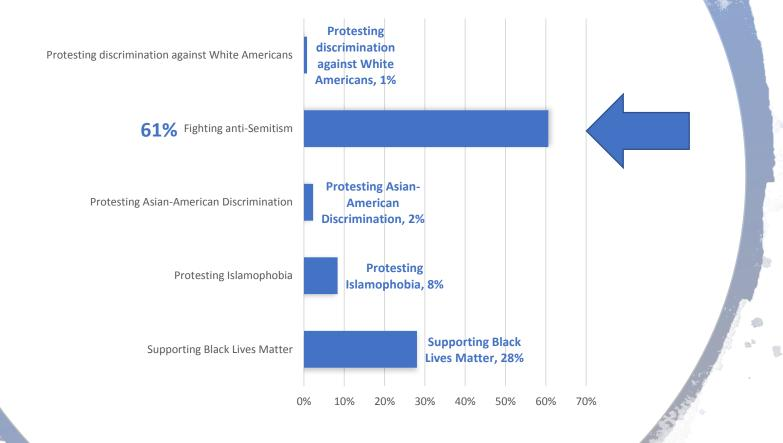
Jewish-unaware

#### Jewish-aware

Under 60s (N=132)

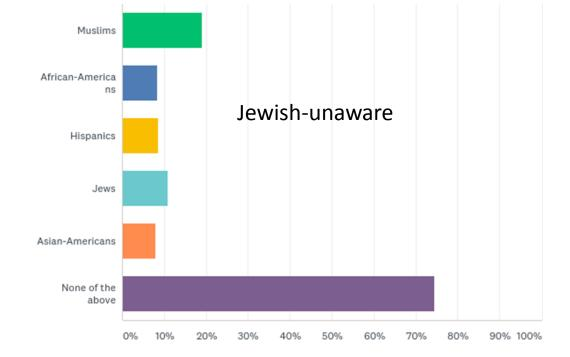
-

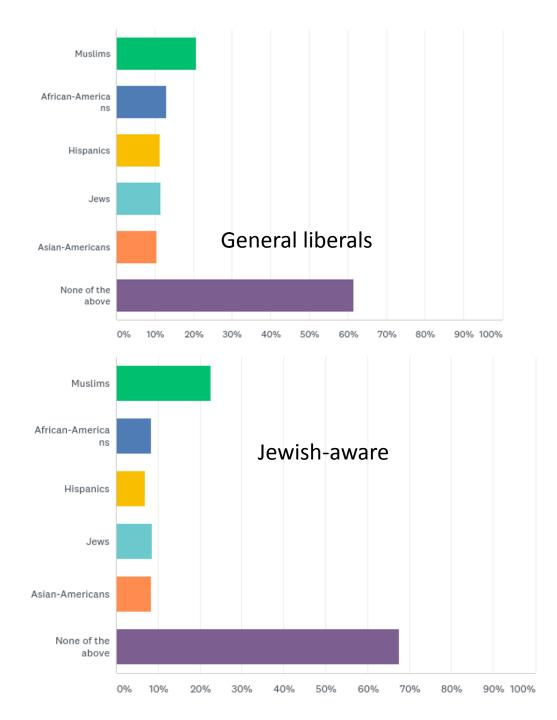
#### WHICH OF THE FOLLOWING ISSUES IS THE MOST IMPORTANT TO YOU, PERSONALLY?



American Liberal Jews do not see any "anti-Semitism" in the Democratic party... Q4: Check on the boxes of those groups you feel may not feel completely welcome or "at home" in the DEMOCRATIC party at

**present.** If you feel there is no significant problem with that group, or do not know, leave the checkbox blank.

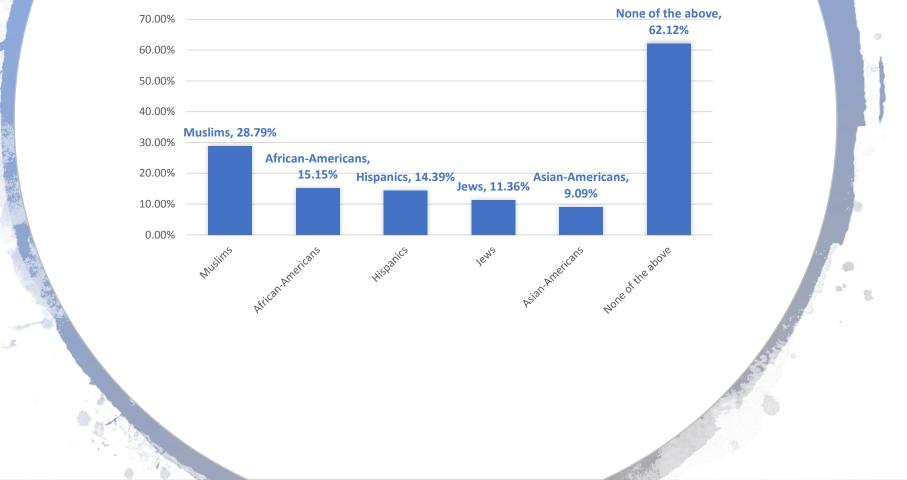




Under 60s

-

#### CHECK ON THE BOXES OF THOSE GROUPS YOU FEEL MAY NOT FEEL COMPLETELY WELCOME OR "AT HOME" IN THE DEMOCRATIC PARTY AT PRESENT.





They also do not feel that the Democratic Party, as a whole, is guilty of harboring anti-Semitic "tropes" such as:

"Jews are more loyal to Israel than to the United States" or "Jews have undue political influence due to financial power"

No real difference found with the general Jewish liberal vs. "under 60" Jewish liberal cohort

Q5: To what extent is the DEMOCRATIC party as a whole, guilty of harboring the following negative ethnic tropes or memes? Please rank the following from "most problematic" (1) for the party to the "least problematic" (5). If it is not a problem for the party at all, or if you are not sure, choose "N/A."

N/A

TOTAL

SCORE

security

				1	2	3	4	5	N/A	IOTAL	SCORE
		with	lims pathize orism	12.23% 34	7.91% 22	8.27% 23	6.12% 17	5.76% 16	59.71% 166	278	3.37
		to Is	to the ed	5.76% 16	16.19% 45	6.83% 19	9.35% 26	6.47% 18	55.40% 154	278	3.12
		Afric Ame are a polic	ericans anti-	5.40% 15	11.87% 33	17.27% 48	8.27% 23	2.88% 8	54.32% 151	278	3.19
Genera	l libera	Chri are toler	ngelical stians largely ant of e emacy	45.00% 126	8.93% 25	4.64% 13	6.07% 17	4.29% 12	31.07% 87	280	4.22
Jewish-aw	are		er	2.88% 8	7.55% 21	6.12% 17	10.43% 29	16.55% 46	56.47% 157	278	2.31
		1	2	3	4	5	N/A	ΤΟΤΑΙ	SCORE		
	Muslims sympathize with terrorism	13.19% 36	16.12% 44	7.33% 20	6.96% 19				3 3.62		
	Jews are more loyal to Israel than to the United States	11.72% 32	9.89% 27	7.33% 20	6.23% 17				3 3.05		
	African- Americans are anti- police	6.23% 17	13.55% 37	17.58% 48	10.99% 30				3 3.19		
	Evangelical Christians are largely tolerant of white supremacy	41.76% 114	10.26% 28	7.69% 21	5.13% 14				3 4.12		
	Hispanics do not care about border	1.47% 4	7.33% 20	10.99% 30	12.82% 35				3 2.40		

N/A

TOTAL

SCORE

#### 1 2

Jewish-unaware

	•	-	•		•			
Muslims sympathize with terrorism	13.24% 36	10.29% 28	5.51% 15	6.62% 18	1.84% 5	62.50% 170	272	3.71
Jews are more loyal to Israel than to the United States	7.72% 21	10.29% 28	6.25% 17	4.04% 11	10.66% 29	61.03% 166	272	3.01
African- Americans are anti- police	4.41% 12	13.97% 38	13.97% 38	6.99% 19	1.84% 5	58.82% 160	272	3.29
Evangelical Christians are largely tolerant of white supremacy	42.65% 116	6.62% 18	5.51% 15	5.88% 16	3.31% 9	36.03% 98	272	4.24
Hispanics do not care about border security	1.10% 3	5.15% 14	7.72% 21	10.66% 29	11.76% 32	63.60% 173	272	2.26

Q6: Here are another group of negative memes and tropes. Please rank them from the most problematic issue (1) to the least problematic issue (5) again, as it pertains to the **DEMOCRATIC party.** If it is not a problem for the party at all, or if you are not sure, choose "N/A."

	1	2	3	4	5	N/A	TOTAL	SCORE
Muslims respect Sharia law more than the constitution	13.24% 36	12.50% 34	4.04% 11	6.25% 17	3.68% 10	60.29% 164	272	3.64
Jews have undue political influence due to financial power	7.72% 21	7.35% 20	5.88% 16	5.51% 15 Jewis	<sup>11.03%</sup> 30	62.50% 170	272	2.87
African- Americans have high rates of membership in violent gangs	4.41% 12	10.29% 28	18.38% 50	4.04% 11	1.47% 4	61.40% 167	272	3.31
Evangelical Christians believe that religious beliefs should prevail over the constitution	48.53% 132	6.25% 17	5.51% 15	8.82% 24	4.04% 11	26.84% 73	272	4.18
Hispanics have high rates of violent criminals	1.47% 4	11.40% 31	5.88% 16	10.29% 28	7.72% 21	63.24% 172	272	2.69

	1	2	3	4	5	N/A	TOTAL	SCORE				
Muslims respect Sharia law more than the constitution	12.95% 36	11.87% 33	6.83% 19	5.04% 14	3.60% 10	59.71% 166	278	3.63				
Jews have undue political influence due to financial power	8.63%	15.11% 42	7.19% 20	6.12% 17	5.04% 14	57.91% 161	278	3.38				
African- Americans have high rates of membership in violent gangs	5.76% 16	11.51% 32	16.19% 45	10.07% 28	1.80% 5	54.68% 152	278	3.21				
Evangelical Christians believe that	45.36% 127	8.21% 23	6.43% 18	8.57% 24	2.50% 7	28.93% 81	280	4.20				
religious										1	2	3
beliefs should prevail over the constitution				eral				res Sha mo	islims spect aria law ore than	15.02% 41	11.36% 31	6.96% 19
Hispanics have high rates of violent	1.80% 5	5.40% 15	6.83% 19	8.63% 24	18.35% 51	58.99% 164	278		enstitution ws have	9.16%	12.45%	5.86%
criminals					wish-			und pol infl due fina	due litical luence e to ancial wer	25	34	16
				16		awar	2	Am hav rate me	ican- nericans ve high es of embership violent ngs	7.33% 20	11.36% 31	14.29% 39
								Ch bel reli bel sho pre the	angelical ristians lieve that ligious liefs ould evail over enstitution	41.03% 112	10.62% 29	8.42% 23
								hav rate vio	spanics ve high es of lent minals	1.83% 5	9.16% 25	9.89% 27

TOTAL

273

273

273

273

273

SCO

3.

3.

21

N/A

55.31%

58.61%

54.95%

29.67%

59.71%

163

81

150

160

151

3.66%

11.36%

2.93%

4.40%

6.23% 17

12

8

31

10

7.69%

2.56%

9.16%

5.86%

13.19%

36

16

25

7

21

# What do liberal Jews mean by "anti-Semitism"?



### Targeted Jew hatred, or..



Against racism in general



Anti-"White Nationalism "



Against general dislike of any minority group



Anti-Trump

Q2: Of the following, how would you rank which country is most important to denuclearize and which is least important. Please rank the following from "most important to denuclearize" (1) "least important"

(5). If you feel denuclearization of that country is not particularly important, choose "N/A."

			Gene	ral libe	erals			
	1	2	3	4	5	N/A	TOTAL	SCORE
Denuclearization North Korea	72.04% 237	9.73% 32	5.78% 19	3.34% 11	5.47% 18	3.65% 12	329	4.45
Denuclearization of Pakistan	7.60% 25	24.32% 80	43.16% 142	16.41% 54	2.43% 8	6.08% 20	329	3.19
Denuclearization of India	2.43% 8	4.86% 16	12.77% 42	32.52% 107	32.22% 106	15.20% 50	329	1.97
Denuclearization of Iran	9.12% 30	47.72% 157	19.15% 63	13.98% 46	4.56% 15	5.47% 18	329	3.45
Denuclearization of Israel	5.17% 17	8.81% 29	12.77% 42	23.10% 76	34.04% 112	16.11% 53	329	2.14

		Jev	vish-ur	naware	)							Jewisl	h-awar	e			
	1	2	3	4	5	N/A	TOTAL	SCORE		1	2	3	4	5	N/A	TOTAL	SCORE
Denuclearization North Korea	67.74% 231	16.72% 57	5.87% 20	2.64% 9	4.69% 16	2.35% 8	341	4.44	Denuclearization North Korea	67.69% 243	18.38% 66	6.96% 25	1.95% 7	3.34% 12	1.67% 6	359	4.48
Denuclearization of Pakistan	7.92% 27	18.18% 62	55.72% 190	11.73% 40	0.88% 3	5.57% 19	341	3.22	Denuclearization of Pakistan	6.13% 22	18.94% 68	55.43% 199	12.81% 46	2.23% 8	4.46% 16	359	3.15
Denuclearization of India	1.17% 4	7.92% 27	11.73% 40	57.18% 195	11.14% 38	10.85% 37	341	2.22	Denuclearization of India	1.39% 5	5.29% 19	12.26% 44	56.55% 203	12.26% 44	12.26% 44	359	2.17
Denuclearization of Iran	14.66% 50	52.49% 179	17.01% 58	9.97% 34	3.52% 12	2.35% 8	341	3.66	Denuclearization of Iran	18.66% 67	53.48% 192	14.76% 53	8.08% 29	2.23% 8	2.79% 10	359	3.81
Denuclearization of Israel	6.74% 23	2.93% 10	5.57% 19	8.50% 29	49.85% 170	26.39% 90	341	1.75	Denuclearization of Israel	4.74% 17	2.51% 9	7.52% 27	9.75% 35	52.09% 187	23.40% 84	359	1.67

Q2: Of the following, how would you rank which country is most important to denuclearize and which is least important. Please rank the following from "most important to denuclearize" (1) "least important" (5). If you feel denuclearization of that country is not particularly important, choose "N/A."

#### General liberals

	1	2	3	4	5	N/A	TOTAL	SCORE
Denuclearization North Korea	72.04% 237	9.73% 32	5.78% 19	3.34% 11	5.47% 18	3.65% 12	329	4.45
Denuclearization of Pakistan	7.60% 25	24.32% 80	43.16% 142	16.41% 54	2.43% 8	6.08% 20	329	3.19
Denuclearization of India	2.43% 8	4.86% 16	12.77% 42	32.52% 107	32.22% 106	15.20% 50	329	1.97
Denuclearization of Iran	9.12% 30	47.72% 157	19.15% 63	13.98% 46	4.56% 15	5.47% 18	329	3.45
Denuclearization of Israel	5.17% 17	8.81% 29	12.77% 42	23.10% 76	34.04% 112	16.11% 53	329	2.14



#### Jewish-unaware

	1	2	3	4	5	N/A	TOTAL	SCORE		1	2	3	4	5	N/A	TOTAL	SCORE
Denuclearization North Korea	67.74% 231	16.72% 57	5.87% 20	2.64% 9	4.69% 16	2.35% 8	341	4.44	Denuclearization North Korea	67.69% 243	18.38% 66	6.96% 25	1.95% 7	3.34% 12	1.67% 6	359	4.48
Denuclearization of Pakistan	7.92% 27	18.18% 62	55.72% 190	11.73% 40	0.88% 3	5.57% 19	341	3.22	Denuclearization of Pakistan	6.13% 22	18.94% 68	55.43% 199	12.81% 46	2.23% 8	4.46% 16	359	3.15
Denuclearization of India	1.17% 4	7.92% 27	11.73% 40	57.18% 195	11.14% 38	10.85% 37	341	2.22	Denuclearization of India	1.39% 5	5.29% 19	12.26% 44	56.55% 203	12.26% 44	12.26% 44	359	2.17
Denuclearization of Iran	14.66% 50	52.49% 179	17.01% 58	9.97% 34	3.52% 12	2.35% 8	341	3.66	Denuclearization of Iran	18.66% 67	53.48% 192	14.76% 53	8.08% 29	2.23% 8	2.79% 10	359	3.81
Denuclearization of Israel	6.74% 23	2.93% 10	5.57% 19	8.50% 29	49.85% 170	26.39% 90	341	1.75	Denuclearization of Israel	4.74% 17	2.51% 9	7.52% 27	9.75% 35	52.09% 187	23.40% 84	359	1.67

No real difference found with the general Jewish liberal vs. "under 60" Jewish liberal cohort

Q3: From your personal understanding and perception of the behavior exhibited during these demonstrations, please check off which have at times crossed the line into unacceptable behavior. If you are unsure or if you feel the behavior is OK, leave the item blank.

#### Jewish-unaware

ANSWER CHOICES

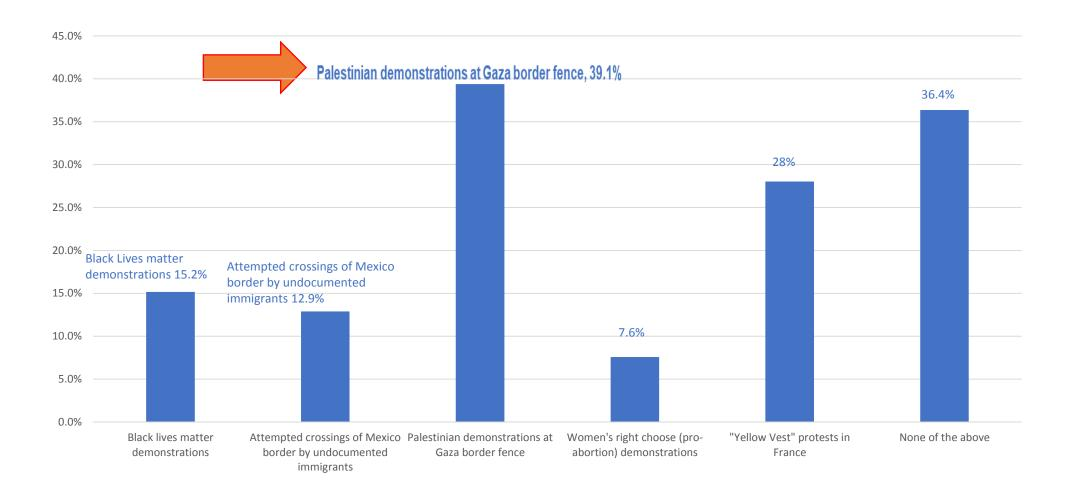
ANSWER CHOICES
Black lives matter demonstrations
Attempted crossings of Mexico border by undocumented immigrants
Palestinian demonstrations at Gaza border fence
Women's right choose (pro-abortion) demonstrations
"Yellow Vest" protests in France
None of the above
Total Respondents: 334

#### General liberals

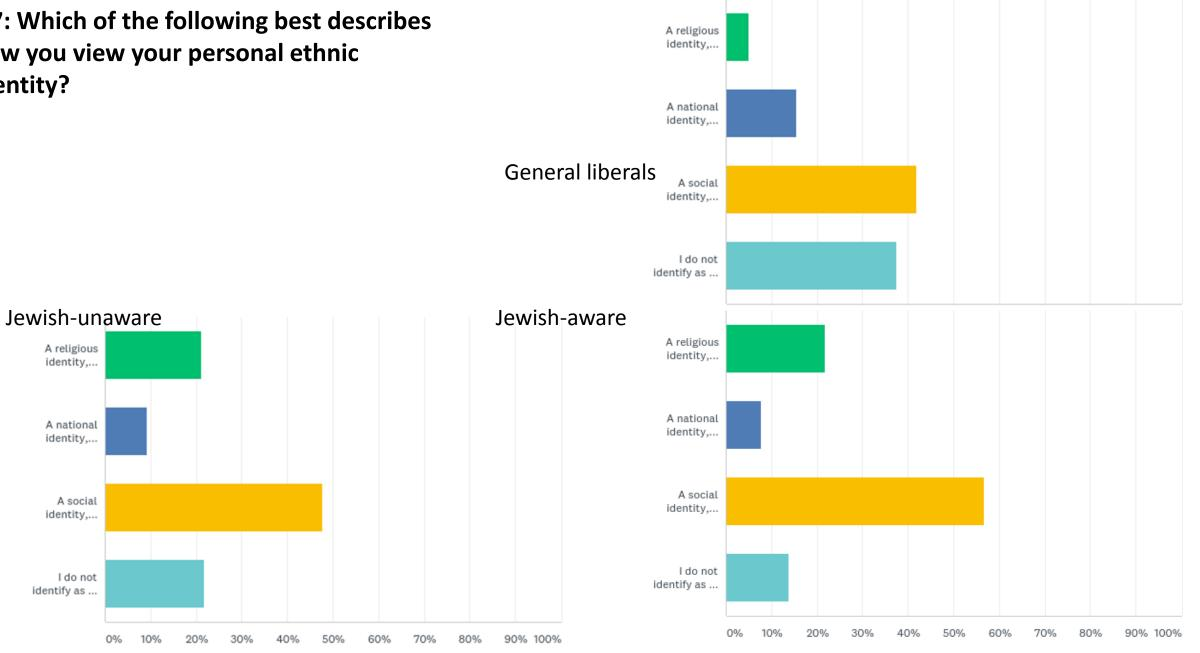
	ANSWE	R CHOICES	RESPONS	ES
	Black liv	ves matter demonstrations	25.95%	82
	Attempt	ed crossings of Mexico border by undocumented immigrants	17.72%	56
	Palestin	ian demonstrations at Gaza border fence	31.65%	100
	Women	's right choose (pro-abortion) demonstrations	13.61%	43
	"Yellow	Vest" protests in France	33.86%	107
	None of	the above	31.33%	99
	Total Re	espondents: 316		
		Jewish-aware		
RESPO	NSES	ANSWER CHOICES	RESPONS	SES
13.47%	45	Black lives matter demonstrations	16.96%	57
9.88%	33	Attempted crossings of Mexico border by undocumented immigrants	11.61%	39
49.40%	165	Palestinian demonstrations at Gaza border fence	54.17%	182
7.49%	25	Women's right choose (pro-abortion) demonstrations	11.01%	37
41.02%	137	"Yellow Vest" protests in France	41.67%	140
29.04%	97	None of the above	25.00%	84
		Total Respondents: 336		

#### Under 60s

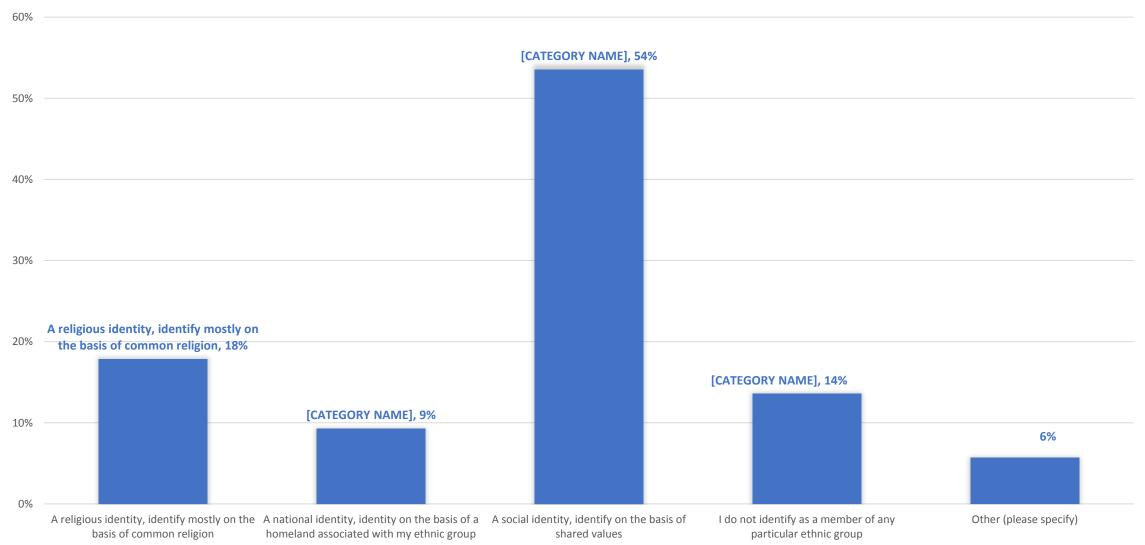
#### FROM YOUR PERSONAL UNDERSTANDING AND PERCEPTION OF THE BEHAVIOR EXHIBITED DURING THESE DEMONSTRATIONS, PLEASE CHECK OFF WHICH HAVE AT TIMES CROSSED THE LINE INTO UNACCEPTABLE BEHAVIOR.



#### **Q7: Which of the following best describes** how you view your personal ethnic identity?



#### Under 60s



#### WHICH OF THE FOLLOWING BEST DESCRIBES HOW YOU VIEW YOUR PERSONAL ETHNIC IDENTITY?

Q8: How important are the following aspects of your personal ethnic identity? Please check on the boxes that you feel are at least "somewhat important" to you. If it is irrelevant or not important at all, leave the checkbox empty.

Jewish-unaware

Identifying openly as a member of my ethnic group

Choosing a life partner (e.g., spouse) from my ethnic group

Having my children choose a life partner (e.g., from my ethnic group)

Identifying with my ethnic group's homeland or country of origin

My closest friends being members of my own ethnic group

ANSWER CHOICES

None of the above

Total Respondents: 254

#### **General liberals**

RESPONSES

57.87%

22.83%

13.39%

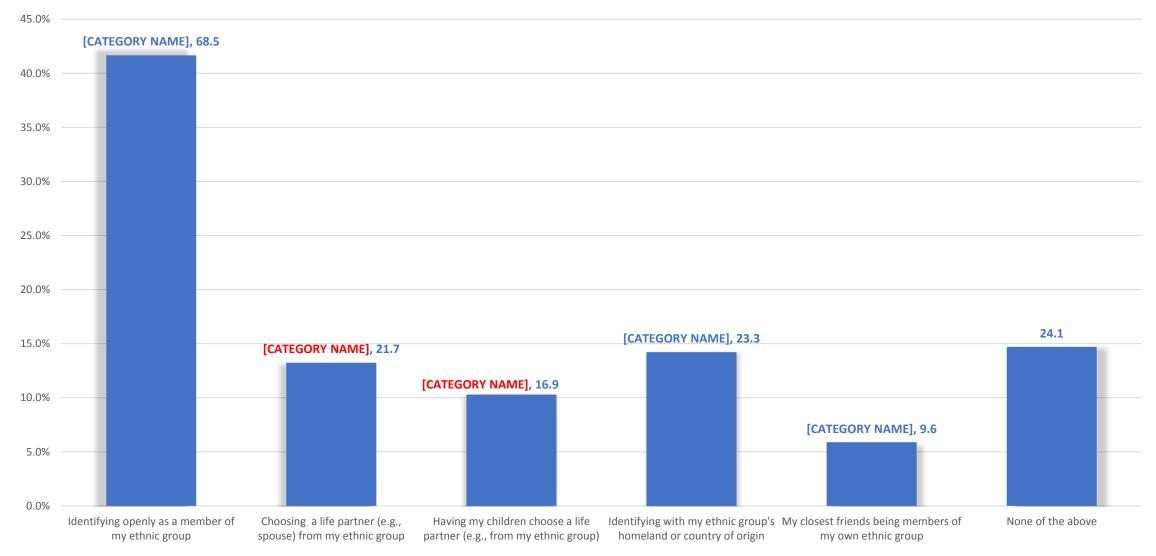
17.72%

8.27%

34.25%

	General insertio		
	ANSWER CHOICES	RESPONS	SES
	Identifying openly as a member of my ethnic group	32.66%	81
	Choosing a life partner (e.g., spouse) from my ethnic group	14.11%	35
	Having my children choose a life partner (e.g., from my ethnic group)	7.66%	19
	Identifying with my ethnic group's homeland or country of origin	18.15%	45
	My closest friends being members of my own ethnic group	10.48%	26
	None of the above	50.00%	124
	Total Respondents: 248		
Je	wish-aware		
S	ANSWER CHOICES	RESPON	SES
147	Identifying openly as a member of my ethnic group	64.31%	164
58	Choosing a life partner (e.g., spouse) from my ethnic group	25.88%	66
34	Having my children choose a life partner (e.g., from my ethnic group)	17.25%	44
45	Identifying with my ethnic group's homeland or country of origin	27.84%	71
21	My closest friends being members of my own ethnic group	7.45%	19
21 87	My closest friends being members of my own ethnic group None of the above	7.45% 24.31%	19 62

#### Under 60s



HOW IMPORTANT ARE THE FOLLOWING ASPECTS OF YOUR PERSONAL ETHNIC IDENTITY?

Q9: In considering the Israel-Palestinian conflict, please rank the importance for the United States of the following criteria for settling the conflict, from "most important" (1) to "least important" (5). If you feel any particular statement is irrelevant or should not be considered at all, choose "N/A."

									de
	1	2	3	4	5	N/A	TOTAL	SCORE	foi Pa
In any resolution to the conflict, Israel must be recognized as the nation- state (national home) of the Jewish people	57.03% 146	9.38% 24	6.25% 16	7.42% 19	10.16% 26	9.77% 25	256	4.06	Ar to tha se co me
Any resolution to the conflict must ensure total self- determination for the Palestinians	4.69% 12	15.63% 40	16.41% 42	15.23% 39	28.91% 74	19.14% 49	256	2.41	mi tha co reg Isr oc me
Any resolution to the conflict must ensure that Israeli security concerns are met	14.06% 36	41.41% 106	22.27% 57	12.89% 33	3.91% 10	5.47% 14	256	3.52	Ar mu tha hu an jus ar
Any resolution must ensure that Palestinian concerns regarding Israeli occupation are met	2.34%	10.55% 27	18.75% 48	33.98% 87	17.97% 46	16.41% 42	256	2.35	
Any resolution must insure that Palestinian human rights and social justice needs are met.	18.75% 48	19.53% 50	28.91% 74	<sup>12.89%</sup> 33	13.28% 34	6.64% 17 unav	<sup>256</sup> vare	3.19	

	1	2	3	4	5	N/A	TOTAL	SCORE
In any resolution to the conflict, Israel must be recognized as the nation- state (national home) of the Jewish people	24.43% 64	12.60% 33	8.02% 21	10.69% 28	17.94% 47 enei	26.34% 69 ral lil	262 Dera	3.20
Any resolution to the conflict must ensure total self- determination for the Palestinians	16.03% 42	22.52% 59	12.60% 33	13.36% 35	10.69% 28	24.81% 65	262	3.26
Any resolution to the conflict must ensure that Israeli security concerns are met	9.16% 24	17.56% 46	25.57% 67	19.85% 52	10.69% 28	17.18% 45	262	2.94
Any resolution must ensure that Palestinian concerns regarding Israeli occupation are met	5.34%	17.18% 45	23.66% 62	23.28% 61	12.60% 33	17.94% 47	262	2.75
Any resolution must insure that Palestinian human rights and social justice needs are met.	33.59% 88	17.18% 45	13.36% 35	9.54% 25	13.36% 35	12.98% 34	262	3.55
					Jev	wish	-awa	are

	1	2	3	4	5	N/A	TOTAL	SCORE
In any resolution to the conflict, Israel must be recognized as the nation- state (national home) of the Jewish people	50.39% 129	15.63% 40	7.81% 20	5.47% 14	9.38% 24	11.33% 29	256	4.04
Any resolution to the conflict must ensure total self- determination for the Palestinians	7.42% 19	16.02% 41	13.28% 34	18.75% 48	25.39% 65	19.14% 49	256	2.52
Any resolution to the conflict must ensure that Israeli security concerns are met	19.14% 49	36.33% 93	15.23% 39	16.02% 41	7.03% 18	6.25% 16	256	3.48
Any resolution must ensure that Palestinian concerns regarding Israeli occupation are met	0.39%	10.16% 26	20.70% 53	33.59% 86	20.31% 52	14.84% 38	256	2.26
Any resolution must insure that Palestinian human rights and social justice needs are met.	18.75% 48	17.19% 44	36.72% 94	10.94% 28	8.59% 22	7.81% 20	256	3.29

#### Under 60s

n any resolution to the conflict, Israel must be ecognized as the nation-state (national home) of the ewish people	<mark>37.12%</mark>	49	0.143939	19	9.85%	13	9.85%	13	9.09%	12	19.70%	26	132	
ny resolution to the conflict must ensure total self- etermination for the Palestinians	6.82%	9	0.136364	18	17.42%	23	15.91%	21	21.21%	28	25.00%	33	132	
ny resolution to the conflict must ensure that Israeli ecurity concerns are met	17.42%	23	0.272727	36	13.64%	18	21.97%	29	6.06%	8	13.64%	18	132	
ny resolution must ensure that Palestinian concerns egarding Israeli occupation are met	<mark>0.76%</mark>	1	0.121212	16	20.45%	27	24.24%	32	20.45%	27	21.97%	29	132	
ny resolution must insure that Palestinian human ghts and social justice needs are met.	28.79%	38	0.227273	30	24.24%	32	3.79%	5	8.33%	11	12.12%	16	132	
ny resolution must ensure that Palestinian concerns egarding Israeli occupation are met ny resolution must insure that Palestinian human	<mark>0.76%</mark>	1	0.121212	16	20.45%	27	24.24%	32	20.45%	27	21.97%	29 16	132	132

Q10: In considering "Zionism" (the ideology behind the founding of Israel) how would you consider the truthfulness of the following statements? Please indicate which statements you consider "truthful" by checking on the box. If you believe the statement is not truthful, leave it blank.

#### Jewish-unaware

RESPON	ISES
52.57%	133
73.52%	186
33.99%	86
17.79%	45
14.62%	37
9.88%	25
13.83%	35
	52.57% 73.52% 33.99% 17.79% 14.62% 9.88%

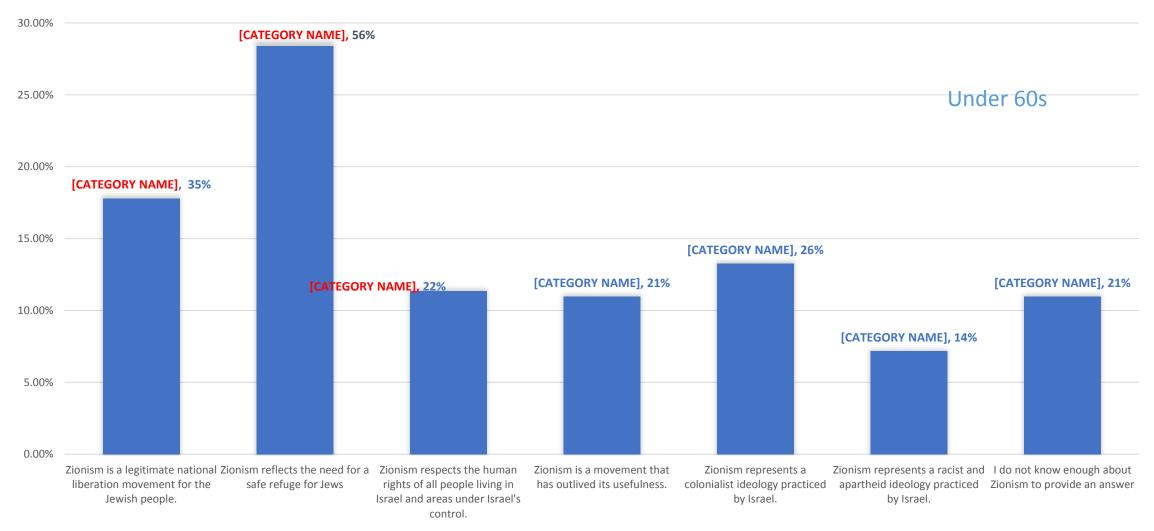
#### General liberals

ANSWER CHOICES	RESPON	SES
Zionism is a legitimate national liberation movement for the Jewish people.	16.28%	42
Zionism reflects the need for a safe refuge for Jews	33.33%	86
Zionism respects the human rights of all people living in Israel and areas under Israel's control.	10.47%	27
Zionism is a movement that has outlived its usefulness.	18.99%	49
Zionism represents a colonialist ideology practiced by Israel.	25.19%	65
Zionism represents a racist and apartheid ideology practiced by Israel.	24.42%	63
I do not know enough about Zionism to provide an answer	46.51%	120
Total Respondents: 258		

#### Jewish-aware

ANSWER CHOICES	RESPON	ISES
Zionism is a legitimate national liberation movement for the Jewish people.	45.88%	117
Zionism reflects the need for a safe refuge for Jews	65.88%	168
Zionism respects the human rights of all people living in Israel and areas under Israel's control.	26.27%	67
Zionism is a movement that has outlived its usefulness.	16.86%	43
Zionism represents a colonialist ideology practiced by Israel.	19.22%	49
Zionism represents a racist and apartheid ideology practiced by Israel.	13.33%	34
I do not know enough about Zionism to provide an answer	19.22%	49
Total Respondents: 255		

#### IN CONSIDERING "ZIONISM" (THE IDEOLOGY BEHIND THE FOUNDING OF ISRAEL) HOW WOULD YOU CONSIDER THE TRUTHFULNESS OF THE FOLLOWING STATEMENTS?



# Age distribution...

### **General liberal group**

### Jewish liberals (combined)

AGE	% responses	# responses	AGE	% responses	# responses
>18	0.00%	0	>18	0.00%	0
18-29	15.89%	41	18-29	4%	20
30-44	24.81%	64	30-44	8%	39
45-59	16.67%	43	45-59	14%	73
>60	42.64%	110	>60	74%	376
		258			508

### Regional distribution-Jewish groups...

New England	10%	53
Middle Atlantic	23%	119
East North Central	10%	52
West North Central	3%	14
South Atlantic	18%	90
East South Central	1%	3
West South Central	4%	19
Mountain	9%	48
Pacific	21%	109
		507