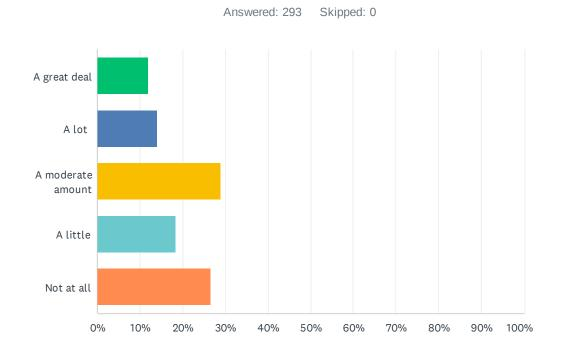
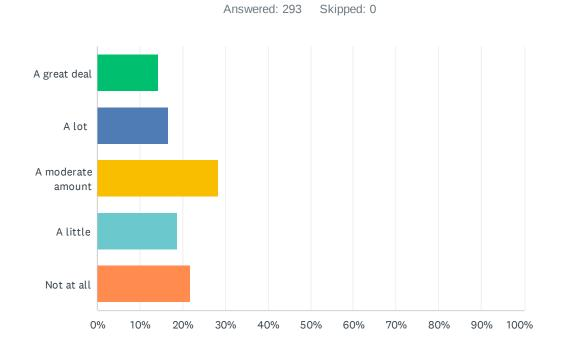
Q1 How effective are pro-Palestinian demonstrations in the United States?



ANSWER CHOICES	RESPONSES
A great deal	11.95% 35
A lot	13.99% 41
A moderate amount	29.01% 85
A little	18.43% 54
Not at all	26.62% 78
TOTAL	293

Q2 How effective are pro-Israel demonstrations in the United States?



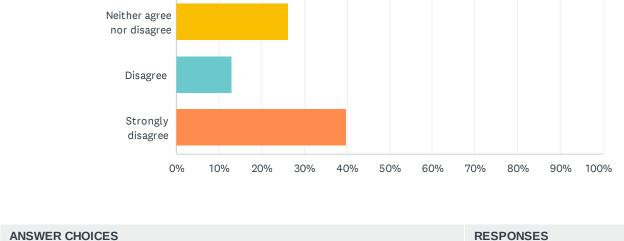
ANSWER CHOICES	RESPONSES	
A great deal	14.33%	42
A lot	16.72%	49
A moderate amount	28.33%	83
A little	18.77%	55
Not at all	21.84%	64
TOTAL	2	293

Q3 Jews have exaggerated the extent of the Holocaust in order to gain world sympathy

Answered: 293



Skipped: 0



Strongly agree

Agree

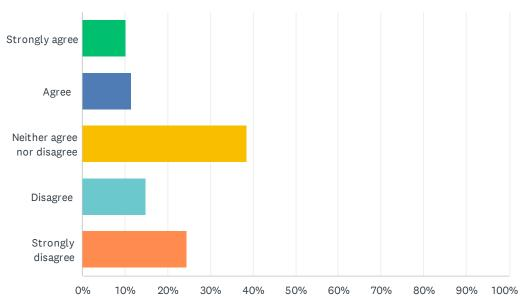
ANSWER CHOICES	RESPONSES	
Strongly agree	8.19%	24
Agree	12.63%	37
Neither agree nor disagree	26.28%	77
Disagree	12.97%	38
Strongly disagree	39.93%	L17
TOTAL	2	293

Q4 Hamas missile attacks on Israel target mostly military rather than civilian targets

Answered: 293

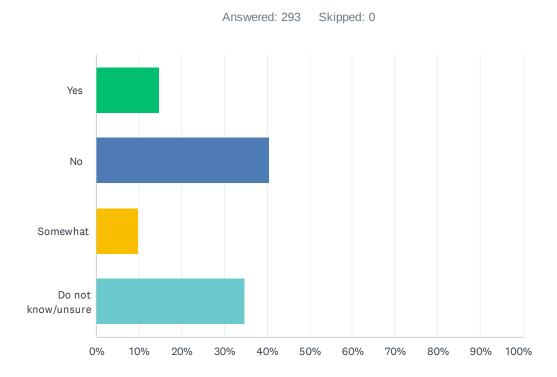


Skipped: 0



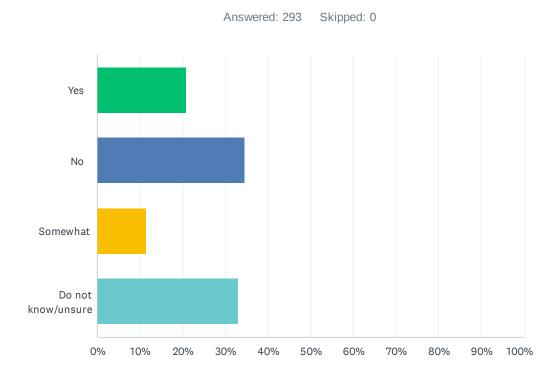
ANSWER CHOICES	RESPONSES	
Strongly agree	10.24%	30
Agree	11.60%	34
Neither agree nor disagree	38.57%	113
Disagree	15.02%	44
Strongly disagree	24.57%	72
TOTAL		293

Q5 Are the reported sexual attacks on Israeli women by Hamas exaggerated?



ANSWER CHOICES	RESPONSES	
Yes	14.68%	43
No	40.61%	119
Somewhat	9.90%	29
Do not know/unsure	34.81%	102
TOTAL		293

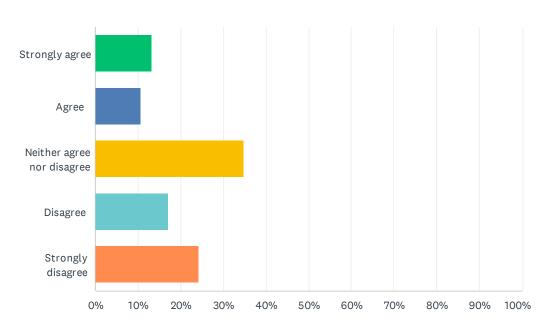
Q6 Is Israel's responsibility for civilian deaths reported in Gaza exaggerated?



ANSWER CHOICES	RESPONSES
Yes	20.82% 61
No	34.47% 101
Somewhat	11.60% 34
Do not know/unsure	33.11% 97
TOTAL	293

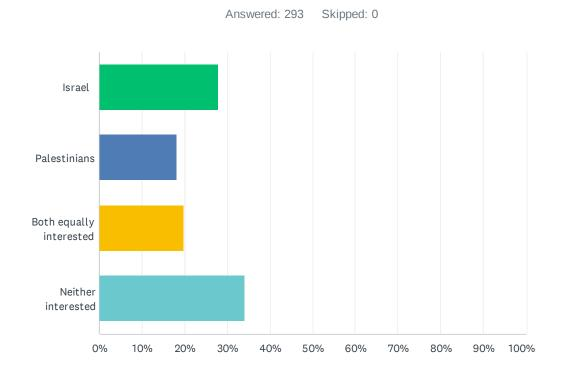
Q7 Reports of kidnapped Israelis being held hostage by Hamas are not completely true





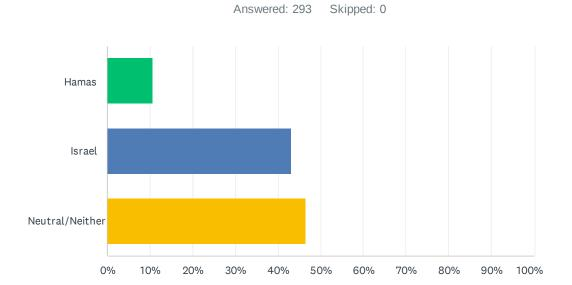
ANSWER CHOICES	RESPONSES
Strongly agree	13.31% 39
Agree	10.58% 31
Neither agree nor disagree	34.81% 102
Disagree	17.06% 50
Strongly disagree	24.23% 71
TOTAL	293

Q8 Which party in the Israel-Palestinian conflict is more interested in peace?



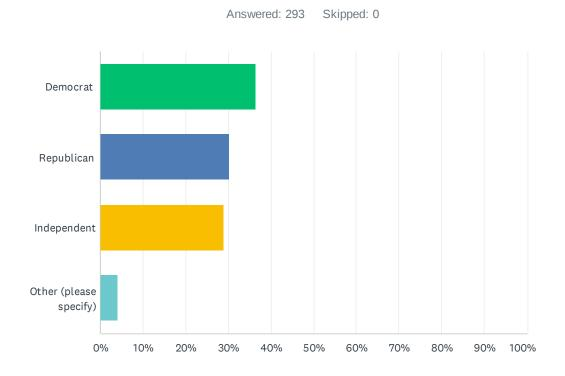
ANSWER CHOICES	RESPONSES
Israel	27.99% 82
Palestinians	18.09% 53
Both equally interested	19.80% 58
Neither interested	34.13%
TOTAL	293

Q9 Whom do you support more in the current Israeli war against Hamas?



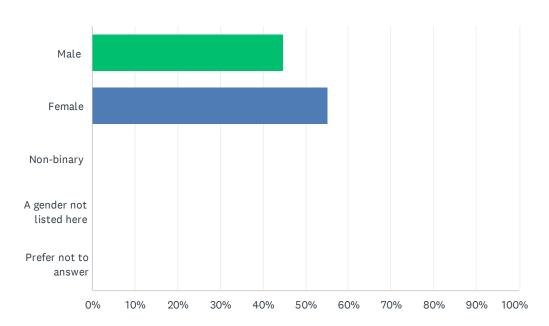
ANSWER CHOICES	RESPONSES	
Hamas	10.58%	31
Israel	43.00%	126
Neutral/Neither	46.42%	136
TOTAL		293

Q10 What political party do you identify with the most?



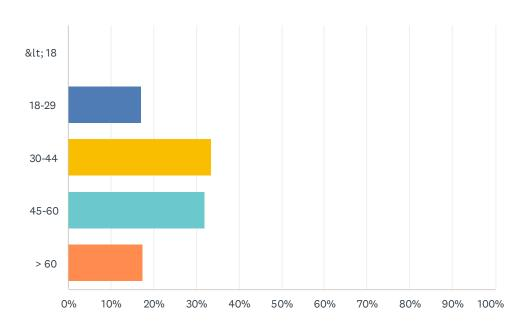
ANSWER CHOICES	RESPONSES	
Democrat	36.52%	107
Republican	30.38%	89
Independent	29.01%	85
Other (please specify)	4.10%	12
TOTAL		293

Q1 Gender



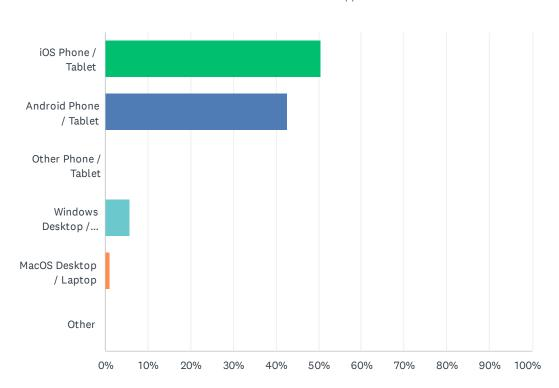
ANSWER CHOICES	RESPONSES	
Male	44.71%	131
Female	55.29%	162
Non-binary	0.00%	0
A gender not listed here	0.00%	0
Prefer not to answer	0.00%	0
TOTAL		293

Q2 Age



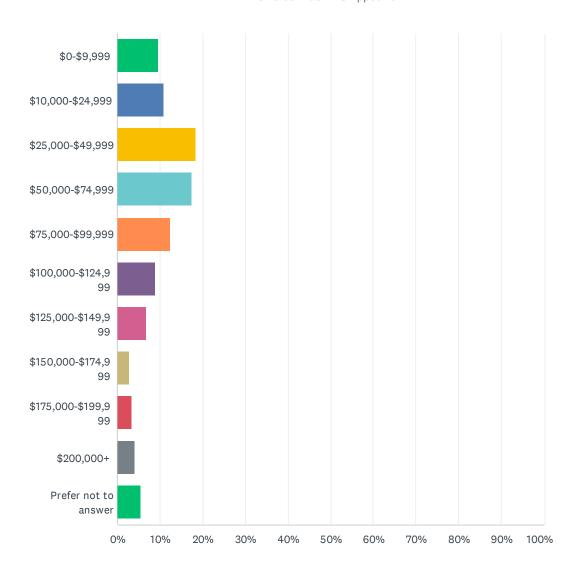
ANSWER CHOICES	RESPONSES	
< 18	0.00%	0
18-29	17.06%	50
30-44	33.45%	98
45-60	32.08%	94
> 60	17.41%	51
TOTAL	2'	293

Q3 Device Type



ANSWER CHOICES	RESPONSES	
iOS Phone / Tablet	50.51%	148
Android Phone / Tablet	42.66%	125
Other Phone / Tablet	0.00%	0
Windows Desktop / Laptop	5.80%	17
MacOS Desktop / Laptop	1.02%	3
Other	0.00%	0
TOTAL		293

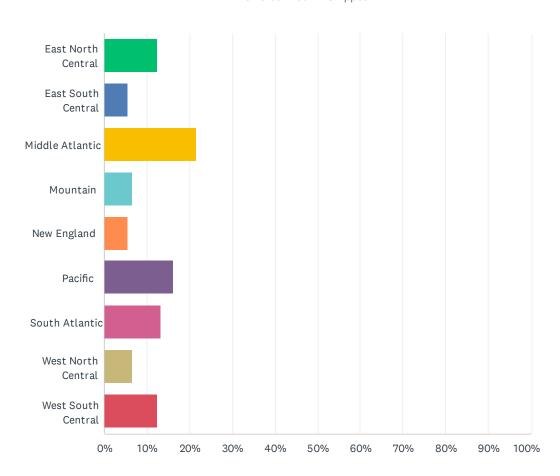
Q4 Household Income



New Audience Survey

ANSWER CHOICES	RESPONSES	
\$0-\$9,999	9.56%	28
\$10,000-\$24,999	10.92%	32
\$25,000-\$49,999	18.43%	54
\$50,000-\$74,999	17.41%	51
\$75,000-\$99,999	12.29%	36
\$100,000-\$124,999	8.87%	26
\$125,000-\$149,999	6.83%	20
\$150,000-\$174,999	2.73%	8
\$175,000-\$199,999	3.41%	10
\$200,000+	4.10%	12
Prefer not to answer	5.46%	16
TOTAL		293

Q5 Major US Region



ANSWER CHOICES	RESPONSES	
East North Central	12.46%	36
East South Central	5.54%	16
Middle Atlantic	21.45%	62
Mountain	6.57%	19
New England	5.54%	16
Pacific	16.26%	47
South Atlantic	13.15%	38
West North Central	6.57%	19
West South Central	12.46%	36
TOTAL		289